

Guide to completing the online 'Student' visa application form from outside of the UK

Contents

	ntents	
	roduction – Applications made outside of the UK	
1.	Application Form & Registering an account	
	"Do you have a current EU, EEA or Swiss passport?"	
	"Do you have a current EU EEA or Swiss Passport"	
	"Confirm your visa type"	
	"Select your language"	
	"Select a country to provide your biometrics"	7
	"Check available biometric enrolment locations"	7
	"Scholarships"	9
2.	Application	
	"Your Confirmation of Acceptance for Studies (CAS)"	
	"Your sex and relationship status"	
	"Your address"	11
	"Your passport"	12
	"Your identity card"	13
	"Your nationality, country and date of birth"	13
	"Your other nationalities"	13
	"Your immigration status"	13
	"Previous evidence of English language ability"	14
	"Spoken language preference"	14
	"English qualification from a UK school"	14
	"English language assessment"	14
	"Partners and dependants"	15
	"Give details about your first parent"	16
	"Give details about your second parent"	16
	"Family who live in the UK"	
	"Travelling as part of an organised group"	16
	"Travelling with another person"	16
	"Where will you stay in the UK"	16
	"UK travel history"	
	"UK visa applications"	
	"Travel to Australia, Canada, New Zealand, USA, Switzerland, or the European Economic	;
	Area"	17



3.4.5.6.

"World travel"	18
"Your planned travel information"	18
"Immigration history"	18
"Breach of UK immigration law"	18
"Convictions and other penalties"	19
"War crimes"	19
"Terrorist activities, organisations and views"	20
"Extremist organisations and views"	20
"Person of good character"	20
"Your employment history"	
"What is your sponsor licence number?"	21
"Sponsor's address"	21
"Place of Study"	21
"Primary site of study"	21
"UCAS details"	21
"Academic Technology Approval Scheme (ATAS)"	22
"Future official financial sponsor"	22
"Course information"	23
"Are you going to be a student union sabbatical officer?"	23
"Course dates"	23
"Accommodation payments"	23
"Course fees"	24
"How much has been paid?"	24
"Student Loan"	24
"Maintenance funds"	25
"Additional Information"	25
Documents	
Declaration Pay	
Full configuration of the conf	20



Introduction – Applications made outside of the UK

This guide is for students who are completing their visa application from outside the UK for studying at Manchester Metropolitan University.

You will need to have received a CAS from Manchester Metropolitan University prior to starting your visa application. Please ensure the information on your CAS is accurate before proceeding.

You must apply either:

- in your country of nationality; or
- in the country in which you are living (this means a country where you are there lawfully for a reason other than a short-term visit).

It is very important to answer all the questions honestly and accurately according to your situation and personal circumstances.

There is also some guidance and further information within the form to help you understand the questions.



You can select Show and edit answers to review and amend questions you have already answered.

Disclaimer:



This document was last updated in June 2023. It is important to note that the application format and how questions are phrased can be altered or changed by UK Visa and Immigration (UKVI) at any time.

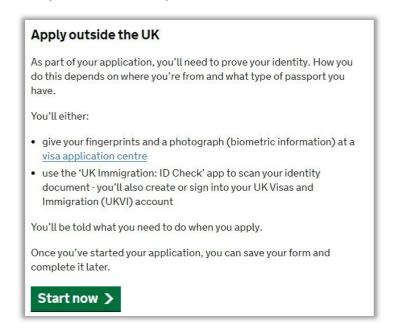
This document should be used as a guide for understanding the application process, and it addresses any questions that are frequently asked by students applying for their Student visa.



1. Application Form & Registering an account

To apply for a Student visa you will need to visit - https://www.gov.uk/student-visa/apply

Once you have read the information on this page under the 'Apply' section, click the 'Start now' link (as shown below)



"Are you intending to live in one of the Crown Dependencies of the United Kingdom?"

Answer **NO** to this question unless you are planning to live in Jersey, Guernsey or the Isle of Man.





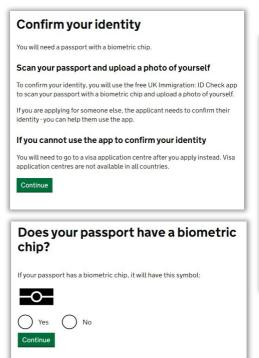
"Do you have a current EU, EEA or Swiss passport?"

Answer this question as applicable.

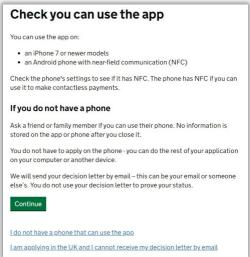


"Do you have a current EU EEA or Swiss Passport"

If you have a current EU, EEA or Swiss passport, you will be taken through a number of screens to identify if you can use the free UK Immigration: ID Check app to scan your passport with a biometric chip and upload a photo of yourself.



If 'Yes': you will be presented with the following screen to provide your biometric information:



If 'No': You will need to go to a visa application centre after you apply instead. Visa application centres are not available in all countries.




"Confirm your visa type"

Select "**Student**". If you are applying for another visa type, the rest of this guide will not be applicable to you.



"Select your language"

You can read the questions in a different language, but your answers must be in English.



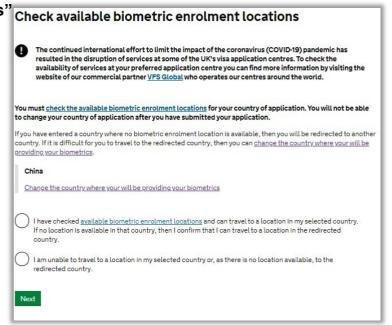


"Select a country to provide your biometrics"

Enter the country in which you are making your application and wish to provide your biometrics.

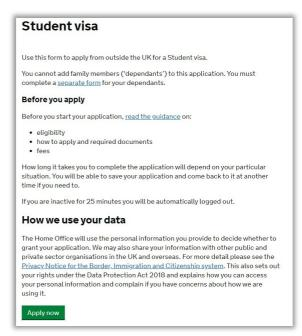
biometrics	
o complete your application, you must make arrangements to provide your commetrics (fingerprints and facial photograph) with our commercial partner, which ay involve attending one of their centres. You will be able to see the options vailable to you after you have completed your application and continue to our opmmercial partner's website.	
Enter the country in which you are mak your biometrics	ing your application and wish to provide
,	
Afghanistan	
Aland Islands	
Albania	
Algeria	
Algeria	
American Samoa	
American Samoa	
American Samoa Andorra	
American Samoa Andorra Angola	

"Check available biometric enrolment locations"
Read the information carefully
and select the option appropriate
to your circumstances.





On the next page, read the information carefully and scroll down to the bottom of the page. Click 'Apply now'



You will now need to register your email address.



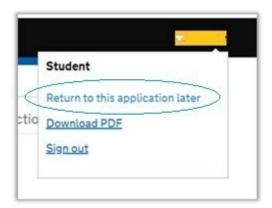
You should use an email address that you check regularly. Please create a secure and memorable password that you will be able to remember because you will need this to log back into your application.

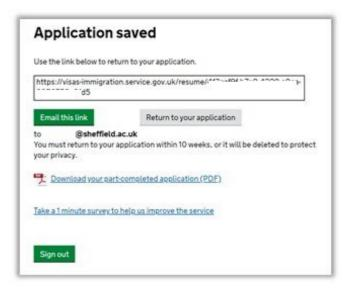
You will be requested to verify your email address to continue your application. You will receive an email from noreply@visas-immigration.service.gov.uk, click on Verify Email and enter your password to continue your application.





You do not need to complete all your questions in one session. If you prefer, you can return to your application later. Please see the screenshots below on how to save your application to return to it later.

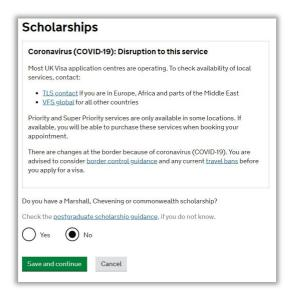




You will also be asked to provide a telephone number. Again, please use a telephone number which you can access in case UKVI need to speak to you about your application.

"Scholarships"

Select "No" unless you have a Marshall, Chevening or commonwealth scholarship.



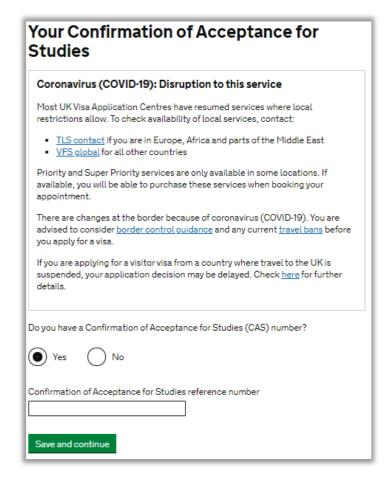


2. Application

"Your Confirmation of Acceptance for Studies (CAS)"

Your CAS is provided to you by Manchester Metropolitan University.

If you have received your CAS, select 'Yes'. You will then be asked to insert your CAS reference number.



"Your name"

Enter your name, as shown in your current passport or travel document. (this is required information)

 If your CAS does not reflect the same information as your passport, you must update your CAS



- Please note that middle name (if you have one) should also be included. There is not a specific field to enter the middle name so you will need to include it in the 'Given name(s)' field.
- If you are known by any other names, please select YES and provide the details.



"Your sex and relationship status"

- Detail you your sex, as shown in your passport or travel document?
- Detail your relationship status

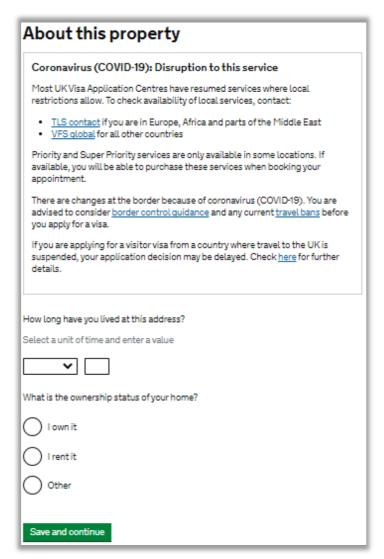
"Your address"

Please provide the address where you currently live. You will also be asked if the address you provide is your correspondence address. If your answer is "Yes" you do not need to provide a further address. However, if you prefer to receive post at another address, select "No" and provide your correspondence address.

Your address
Coronavirus (COVID-19): Disruption to this service
Most UK Visa Application Centres have resumed services where local restrictions allow. To check availability of local services, contact:
TLS contact if you are in Europe, Africa and parts of the Middle East VFS global for all other countries
Priority and Super Priority services are only available in some locations. If available, you will be able to purchase these services when booking your appointment.
There are changes at the border because of coronavirus (COVID-19). You are advised to consider <u>border control quidance</u> and any current <u>travel bans</u> before you apply for a visa.
If you are applying for a visitor visa from a country where travel to the UK is suspended, your application decision may be delayed. Check <u>here</u> for further details.
Address
Town/City
Province/Region/State
Postal code (if applicable)
Country
Is this address also your correspondence address?
We may use this address to contact you about your application, including after it has been decided.
Yes No
Save and continue



You will need to specify how long you have lived at the address provided along with the ownership status of your home.



"Your passport"

Please detail the following information from your passport

- Passport number
- Issuing authority (on your passport this could also be referred to as 'country of issue' or 'place of issue')
- Issue date
- Expiry date

Use your current passport to complete this section and confirm that you can provide your passport. If you cannot supply your current and valid passport as part of your application then please <u>contact us</u> for assistance.





Please note that your passport only needs to be valid at the time of your visa application and when you intend to travel to the UK. You do not need to have a minimum amount of validity on your passport to apply for a visa.

"Your identity card"

Please provide the following details from your identity card from your home country if you have selected 'Yes' to this question.

- Do you have a valid national identity card?
- National identity card number
- Issuing authority
- Issue date (if applicable)
- Expiry date (if applicable)

If you do not have your identity card or details with you then you can answer **NO** to this question.

Please note that your identity card (if you have one) will not be required for the visa application unless you do not have a passport.

"Your nationality, country and date of birth"

Please enter the details as shown in your passport.

- Country of nationality
- Country of birth
- Place of birth
- Date of birth

"Your other nationalities"

Do you currently hold, or have you ever held, any other nationality or citizenship?

Select **YES** if you hold or have held any other nationality and provide information, as required.

"Your immigration status"

You will only see this page if you are currently living in a country where you are not a national

Choose between:

- I have a temporary visa (include expiry date)
- I am a permanent resident (include date you became a permanent resident)
- I do not have a visa and I am not a permanent resident (you will need to include further information about your circumstances).



"Previous evidence of English language ability"

Have you provided evidence of your English language ability in a previous application?

If you have previously obtained a Student visa, and provided evidence of your English language ability, select "Yes". If not, select "No".

"Spoken language preference"

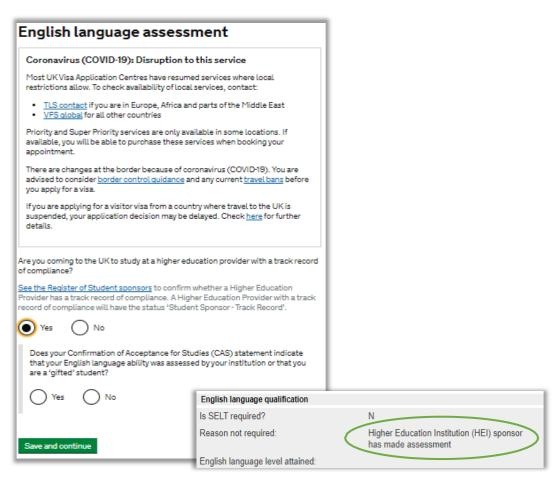
If UKVI need to speak to you about your application, you can choose a language in which they communicate with you. Please note that you may still be required to speak in English.

"English qualification from a UK school"

If you have never studied in the UK, select "No". If you have, you must provide your exam certificate. You can use a GCSE, A Level, National 4 or 5, Higher, or Advanced Higher qualification.

"English language assessment"

Manchester Metropolitan University is a higher education provider with a track record of compliance. Select "Yes".



Check your CAS to see if your English language ability was assessed by the University.



If you are a continuing student, your CAS may show this instead:

Your English Language Qualification	ons	
Is SELT Required	No	
Reason SELT is not required	Migrant has met required English level in a previous successful visa application	

In either case, you can select "Yes" as your CAS indicates that your English language ability was assessed by the University.

"Partners and dependants"

Depending on the answer you provided about your relationship status, the next question will either ask you about your partner or if there is anyone financially dependant on you.

four current partner	
Coronavirus (COVID-19): Disrupt	tion to this service
Most UK Visa Application Centres have restrictions allow. To check availability	
<u>TLS contact</u> if you are in Europe, Ar <u>VFS global</u> for all other countries	frica and parts of the Middle East
Priority and Super Priority services are of available, you will be able to purchase to appointment.	•
There are changes at the border becaus advised to consider <u>border control quid</u> you apply for a visa.	se of coronavirus (COVID-19). You are lance and any current <u>travel bans</u> before
If you are applying for a visitor visa from suspended, your application decision m details.	
Jse your partner's passport or travel docu section Given names Family name	ment, if they have one, to complete this
Date of birth	
Enter date in the format DD MM YYYY	
Day Month Year	
Country of nationality	
Do they currently live with you?	
Yes No	
Will they be travelling with you to the UK?	,
Yes No	

available, you will be able to purchase these services when booking your appointment. There are changes at the border because of coronavirus (COVID-19). You are advised to consider border control guidance and any current travel bans before you apply for a visa. If you are applying for a visitor visa from a country where travel to the UK is suspended, your application decision may be delayed. Check here for further details. It is should use your dependant's passport, if they have one, to complete this cotion. In this person's relationship to you? In the of birth ter date in the format DD MMYYYY In they make the format DD MMYYYY In they make the format DD MMYYYY In they make the format DD MMYYYY In they have one, to complete this cotion.	Coronavirus (COVID-19): Disruption to this service
• VFS global for all other countries Priority and Super Priority services are only available in some locations. If available, you will be able to purchase these services when booking your appointment. There are changes at the border because of coronavirus (COVID-19). You are advised to consider border control guidance and any current travel bans before you apply for a visa. If you are applying for a visitor visa from a country where travel to the UK is suspended, your application decision may be delayed. Check here for further details. It is should use your dependant's passport, if they have one, to complete this obtion. In at is this person's relationship to you? It is the format DD MMYYYY It is the format DD MMYYYY It is the format DD MMYYYY It is this person currently live with you? It is person travelling with you to the UK?		
iven names amily name ate of birth nter date in the format DD MMYYYY ay Month Year oes this person currently live with you? Yes No this person travelling with you to the UK?		
advised to consider border control quidance and any current travel bans before you apply for a visa. If you are applying for a visitor visa from a country where travel to the UK is suspended, your application decision may be delayed. Check here for further details. out should use your dependant's passport, if they have one, to complete this action. If this person's relationship to you? inven names amily name attention the format DD MMYYYYY and Month Year oes this person currently live with you? Yes No sthis person travelling with you to the UK?	available, you wil	
suspended, your application decision may be delayed. Check here for further details. but should use your dependant's passport, if they have one, to complete this ection. // hat is this person's relationship to you? inven names amily name late of birth neter date in the format DD MMYYYYY lay Month Year Oes this person currently live with you? Yes No sthis person travelling with you to the UK?	advised to consid	der <u>border control quidance</u> and any current <u>travel bans</u> before
what is this person's relationship to you? what is this person's relationship to you? white names amily name what e of birth Inter date in the format DD MMYYYYY what was a more and the format DD MMYYYYY where the format DD MMYYYY where the format DD MMYYYY where the format DD MMYYYY where the format DD MMYYY where the format DD MMYY where the format DD MMYY where the format DD MMYY where the format DD MMY where	suspended, your	-
what is this person's relationship to you? what is this person's relationship to you? white names amily name what e of birth Inter date in the format DD MMYYYYY what was a more and the format DD MMYYYYY where the format DD MMYYYY where the format DD MMYYYY where the format DD MMYYYY where the format DD MMYYY where the format DD MMYY where the format DD MMYY where the format DD MMYY where the format DD MMY where		decoded as a second with subsection and the second stable
iven names amily name late of birth nter date in the format DD MMYYYY lay Month Year loes this person currently live with you? Yes No sthis person travelling with you to the UK?	ou snouta use you ection.	r dependant s passport, il triey have one, to complete triis
iven names amily name ate of birth neter date in the format DD MMYYYYY ay Month Year oes this person currently live with you? Yes No this person travelling with you to the UK?		
amily name ate of birth nter date in the format DD MMYYYY ay Month Year oes this person currently live with you? Yes No this person travelling with you to the UK?	hat is this person	's relationship to you?
amily name ate of birth nter date in the format DD MMYYYYY ay Month Year oes this person currently live with you? Yes No this person travelling with you to the UK?		
amily name late of birth Inter date in the format DD MMYYYYY lay Month Year loes this person currently live with you? Yes No I this person travelling with you to the UK?	liven names	
ate of birth Inter date in the format DD MMYYYY Inter date in the format DD MMYYYYY Inter date in the format DD MMYYYY Inter date in the format DD MMYYYY Inter date in the format DD MMYYYY Inter date in the format DD MMYYY Inter date in the format DD MMYY Inter date in the format DD MMY Inter date in the format DD MMYY Inter date in		
ate of birth Inter date in the format DD MMYYYY Inter date in the format DD MMYYYYY Inter date in the format DD MMYYYY Inter date in the format DD MMYYYY Inter date in the format DD MMYYYY Inter date in the format DD MMYYY Inter date in the format DD MMYY Inter date in the format DD MMY Inter date in the format DD MMYY Inter date in		
nter date in the format DD MMYYYY ay Month Year loes this person currently live with you? Yes No I this person travelling with you to the UK?	amily name	
nter date in the format DD MMYYYY ay Month Year loes this person currently live with you? Yes No I this person travelling with you to the UK?	-	
nter date in the format DD MMYYYY ay Month Year loes this person currently live with you? Yes No I this person travelling with you to the UK?		
nter date in the format DD MMYYYY ay Month Year loes this person currently live with you? Yes No I this person travelling with you to the UK?		
Noes this person currently live with you? Yes No this person travelling with you to the UK?	ate of birth	
Noes this person currently live with you? Yes No this person travelling with you to the UK?	inter date in the fo	rmat DD MM YYYY
oes this person currently live with you? Yes No this person travelling with you to the UK?		
Yes No this person travelling with you to the UK?		
Yes No this person travelling with you to the UK?		
Yes No this person travelling with you to the UK?		
Yes No this person travelling with you to the UK?		
this person travelling with you to the UK?	logs this person o	rrently live with you?
this person travelling with you to the UK?	oes this person o	urrently live with you?
Yes No	Yes O) No
<i>y</i>	Yes O) No
	Yes this person trave	No lling with you to the UK?
	Yes O	No lling with you to the UK?
Save and continue Cancel	Yes this person trave	No Uling with you to the UK? No





If your partner and / or dependants will be travelling with you to live in the UK, you must ensure they meet the criteria to do so. They will need to apply separately after you have submitted your visa application. You can find more information on our UKCISA's website.

"Give details about your first parent"

Complete the following details using one of your parent's details. It does not matter which one you choose first.

- What is this person's relationship to you
- Given names
- Family name
- Date of birth
- Country of Nationality
- Have they always had the same nationality?

If you do not know their details, click 'What if I do not have my parent's details?' It will give you a free text box where you can explain why you do not have their details.

"Give details about your second parent"

Complete the details using one of your parent's details. If you do not know their details, click 'What if I do not have my parent's details?' It will give you a free text box where you can explain why you do not have their details.

"Family who live in the UK"

If you have family in the UK, select "Yes". You will be asked to provide further information on the next page. If not, select "No".

"Travelling as part of an organised group"

Select "Yes" if you are travelling as part of a travel company, sports, work or study group. If not, select "No".

"Travelling with another person"

Select "Yes" if you will be travelling to the UK with someone who is not your partner or dependant. You will need to provide the details of only one of your travel companions, even if you are travelling with more than one person. If not, select "Yes".

"Where will you stay in the UK"

If you have already arranged accommodation for when you arrive in the UK, select "Yes" and you will be provided with the opportunity to enter your accommodation's address.

If you have not yet applied for your accommodation, select "No". On the next page, you will be asked to provide your accommodation plans. An example of your accommodation plans could be "I



plan on staying in a hotel when I arrive in the UK. During this time, I will search for appropriate accommodation for my needs". Please provide as much detail of your plans as you can.



You do not need to have your accommodation confirmed to apply for your visa.

"UK travel history"

Select "Yes" if you have travelled to the UK in the past **10 years**. You will then be asked to enter the number of times you have been to the UK.

Select "No" if you have not travelled to the UK in the past 10 years.



Please declare every trip to the best of your ability. If you cannot remember the details of a particular trip (e.g., dates) you can use the free text box at the end of the application form to explain this.

"UK visa applications"

Select "Yes" if you have been issued a UK visa in the past **10 years**. You will then be asked when your last visa was issued.

Select "No" if you have not been issued a UK visa in the past 10 years.

"Travel to Australia, Canada, New Zealand, USA, Switzerland, or the European Economic Area"

If you have travelled to the above countries in the past **10 years**, select the appropriate option. You will then be asked to provide details of your most recent travel.

If you have not, select "Zero".

If you are unsure of which countries are part of the European Economic Area, you can click on the link provided which will list the countries for you.



Please declare every trip to the best of your ability. If you cannot remember the details of a particular trip (e.g., dates) you can use the free text box at the end of the application form to explain this.



"World travel"

If you have travelled to any other country in the past **10 years**, select "Yes". You will then be asked to provide details of your most recent travel.

If you have not, select "No".



Please declare every trip to the best of your ability. If you cannot remember the details of a particular trip (e.g., dates) you can use the free text box at the end of the application form to explain this

"Your planned travel information"

Please enter the date you plan to arrive in the UK. Don't worry if your travel date ends up being a few days before or after the date you have given, provided you travel during the validity of your visa vignette. We recommend that if you arrive, if you are can, up to a month before your course commences.

"Immigration history"

Answer the following questions honestly.

For either the UK or any other country, have you ever been:

- Refused a visa
- Refused entry at the border
- Refused permission to stay or remain
- Refused asylum
- Deported
- Removed
- Required to leave
- Excluded or banned from entry



Please answer this section accurately and provide details as required. If you have not been subject to any of the actions listed above then select "No". If you have then select "Yes" and answer the questions that follow. **Please note that it is important to declare any previous refusals.** Failure to declare any previous refusals could lead to refusal on deception, which would carry a 10 year entry clearance ban.

"Breach of UK immigration law"

Answer the following questions honestly.

Have you ever:

- entered the UK illegally
- remained in the UK beyond the validity of your visa or permission to stay
- breached the conditions of your leave, for example, worked without permission or



received public funds when you did not have permission

- given false information when applying for a visa, leave to enter, or leave to remain
- breached UK immigration law in any other way



Please answer this section accurately and provide details as required. If you have not been subject to any of the actions listed above then select "No". Please <u>contact</u> <u>us</u> if you need to answer "Yes".

"Convictions and other penalties"

Answer the following questions honestly.

At any time have you ever had any of the following, in the UK or in another country?

- A criminal conviction
- A penalty for a driving offence, for example disqualification for speeding or no motor insurance
- An arrest or charge for which you are currently on, or awaiting trial
- A caution, warning, reprimand, or other penalty
- A civil court judgment against you, for example for non-payment of debt, bankruptcy proceedings or anti-social behaviour
- A civil penalty issued under UK immigration law
- No, I have never had any of these



Only select one answer at a time. If you need to give more than one answer, you can do so on another page.



Please read this question carefully and answer accurately. If you are unsure whether your issue is defined as a 'conviction' or 'penalty' it is safer to declare it here, making it clear to UKVI that you are not trying to hide anything.

"War crimes"

Answer the following questions honestly.

In either peace or war time have you ever been involved in, or suspected of involvement in, war crimes, crimes against humanity, or genocide?



Please answer this section accurately. There is guidance available in the section to help with understanding of war crimes.



"Terrorist activities, organisations and views"

Answer the following questions honestly.

- Have you ever been involved in, supported or encouraged terrorist activities in any country?
- Have you ever been a member of, or given support to, an organisation which has been concerned in terrorism?
- Have you, by any means or medium, expressed views that justify or glorify terrorist violence or that may encourage others to commit terrorist or other serious criminal acts?



Please answer this section accurately. There is guidance available in the section to help with understanding of terrorist activities, organisations and views.

"Extremist organisations and views"

Answer the following questions honestly.

- Have you ever been a member of, or given support to, an organisation which is or has been concerned with extremism?
- Have you, by any means or medium, expressed any extremist views?



Please answer this section accurately. There is guidance available in the section to help with understanding of extremist organisations and views.

"Person of good character"

Answer the following questions honestly.

- Have you, as a part of your employment or otherwise, undertaken paid or unpaid activity on behalf of a non-UK government which you know to be dangerous to the interests or national security of the UK or its allies?
- Have you ever engaged in any other activities which might indicate that you may not be considered to be a person of good character?
- Is there any other information about your character or behaviour which you would like to make us aware of?



Please answer this section correctly. If you select YES for any of the questions, you will have to provide further details.

"Your employment history"

If you have worked for any of the types of organisations listed, select the appropriate one. You will be asked to provide further information.



If not, select "I have not worked in any of the jobs listed above".

"What is your sponsor licence number?"

Manchester Metropolitan University licence number is H38YWWYT2

"Sponsor's address"

Manchester Metropolitan University All Saints Campus All Saints Building Oxford road Manchester M15 6BH United Kingdom

"Place of Study"

What type of sponsor will you be studying with?

Select 'Higher Education Provider with a track record of compliance'.

"Primary site of study"

Is this the site where most of your study will take place?

Please check your CAS for the primary site of study and answer accordingly.

If the address is different from the one shown (for instance, if you are doing a work placement), then select "No" and enter the address as stated on your CAS.

"UCAS details"

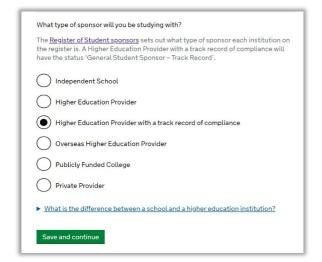
Did you apply for your course through UCAS?

Only answer "Yes" if you applied for your course through <u>UCAS</u>. If you applied to Manchester Metropolitan University directly, or through an agent, select "No".

If you applied through UCAS then your UCAS number will be stated on your CAS.



Please note that this question is not asking about or referring to your CAS number.





"Academic Technology Approval Scheme (ATAS)"

- Do you need to obtain permission from the ATAS?
- What is your Academic Technology Approval Scheme (ATAS) reference number?

This is the reference number on the ATAS clearance certificate issued to you by the Foreign and Commonwealth Office.

You can find out if you need an ATAS certificate on your CAS.

If your course requires <u>ATAS clearance</u>, include the details here, and upload the ATAS certificate with your supporting documents.

"Future official financial sponsor"

Will you be receiving money from an official financial sponsor for your continuing studies?

If you will be receiving money from an official financial sponsor, select "Yes". A financial sponsor can be the British Council, the British government or your home government, an international organisation or company (with an office in more than one country) or a university.

In the follow up question, select the appropriate option out of the following, as applicable.

- My Student sponsor has confirmed this information on my CAS
- Letter of official financial sponsorship
- I am not being wholly sponsored



"Course information"

- Name of sponsor institution (school/college/university)
- Course name
- Qualification you will get

Please enter the information as is stated on your CAS



Please note that the qualification in your CAS may refer to NQF. RQF and NQF level are interchangeable (e.g., NQF7 is also RQF7).

SCQF refers to the equivalent Scottish qualification which is not used at Manchester Metropolitan University.

As you are applying for a visa to study at Manchester Metropolitan University, it is very important that you **do not** choose the 'Postgraduate Doctor or Dentist' category here. It is a common mistake, especially for PhD students, to choose this answer. This category is only for those who are sponsored by Health Education England and not Manchester Metropolitan University.



If you do choose this category in error, you will then see a new question: "Are you going to be a Postgraduate Doctor or Dentist on a recognised foundation programme?". If you see this question, please go back and change your answer to the question above. The correct level of your course is stated on your CAS.

If you answer 'Yes' to this question, UKVI will process your application as a Postgraduate Doctor or Dentist application, and not a standard Student visa application, which could lead to complications, and you may need to resubmit your application.

"Are you going to be a student union sabbatical officer?"

Please select "No" unless you are going to be a student union sabbatical officer.

"Course dates"

- Course start date
- Course end date

Please refer to your CAS for this information.

"Accommodation payments"

Have you or your parent(s)/legal guardian(s) already paid any money to your sponsor for accommodation?

This is only money paid to your sponsor. For example, this does not include money paid to a private landlord or housing organisation. There is a limit on how much of this will count towards



your maintenance requirement.

Only select "Yes" if you are staying at the University accommodation and have paid money to Manchester Metropolitan University. Your CAS will also confirm if you have paid any fees for accommodation so, please check your CAS carefully.

If you are staying in private accommodation, with family or in any other accommodation, select "No".

"Course fees"

What are your course fees for your first year?

If your course is shorter than 12 months, state the total course fee. This information is on your Confirmation of Acceptance for Studies (CAS) statement. Alternatively, you can contact your sponsor for this information.

Please refer to your CAS for this information.

Please be aware that if you have a scholarship or tuition fee discount, there will be a sponsor note confirming your reduced tuition fee. If this applies to you, you should enter the reduced fee.

Have you or your parent(s) or legal guardian(s) already paid any of your course fees?

Please select "No" if you (or your parent(s) or legal guardian(s)) have not yet paid any of your course fee or if your course does not have a fee.

Select "Yes" if you (or your parent(s) or legal guardian(s)) have paid some or all of your course fee. You will then need to answer the following supplementary questions:

"How much has been paid?"

This is listed in the 'Course fees paid' field in your CAS statement. If you have paid tuition fees since your CAS was issued, please contact request an update to your CAS here:

Request an update to my CAS.

Once your CAS has been updated with your tuition fee payment, you can select 'My sponsor has confirmed this information on my CAS'.

"Student Loan"

• Are any of the funds required for this application in the form of a student loan?

If you intend to use a student loan to cover your course fees and living costs for you (and any dependants) then select "Yes". If not, select "No".



"Maintenance funds"

 Are all the maintenance funds required for this application in a bank account with your name on it?

If the money for the maintenance funds is held in your personal bank account, select "Yes". If you are financially sponsored for your studies by an 'official financial sponsor' then you can select "No" for this question, even if your sponsor has already transferred the funds to you. If you are relying on your parent(s)' or legal guardian(s)' bank statement, then select "No". You will be asked to provide further information as shown.



Please note that if you will be using your parent(s)' or legal guardian(s)' bank statement, you will also need to provide a **consent letter** from the account holder.

"Additional Information"

Finally, in this section, you will be given the opportunity to include additional information about your application. Only complete this section if you feel you need to inform UKVI of your personal circumstances that may affect your visa application. If you needed to add more information about your application but were not able to, you can write it here.

If there is no further information you want to add, click the "Save and continue" button.

Add further details:

Maximum of 1,000 characters

Save and continue

Cancel

To complete the "Application" section, you will provided. Please check this page carefully to ex

provided. Please check this page carefully to ensure man me information provided is accurate.



3. Documents

This section will list the documents you may have to provide with your visa application. It will be split into "Mandatory Documents" and "Other Documents". Use this and the checklist as a guide for documents required, instead of the form provided by the local visa application centre.

Please note that you will need to tick each box to confirm you will provide the requested document and to be able to progress further.

Later in the application process, you will be invited to upload your documents to UKVI's commercial partner's website. If you do not have access to a scanner, you can take your documents with you to your appointment where UKVI's commercial partner can scan them for you. There may be a charge for this service at some visa application centres.



4. Declaration

Please read through the conditions listed and confirm you understand and accept them.

On the next page, please read through the declaration and select the appropriate option.

If your application is successful, there will be conditions on your visa or leave to remain. This will include, for example, whether you are able to work in the UK. If you stay in the UK without permission: · You can be detained · You can be prosecuted, fined and imprisoned · You can be removed and banned from returning to the UK You will not be allowed to work · You will not be able to rent a home · You will not be able to claim any benefits and can be prosecuted if you try to · You can be charged by the NHS for medical treatment You can be denied access to a bank account DVLA can prevent you from driving by taking away your driving licence I confirm that I understand and accept these conditions Save and continue By sending this application, you confirm that to the best of your knowledge and belief the following is correct: · the information relating to the application · the supporting evidence I understand that the data I have given can be used as set out in the <u>privacy policy</u> I consent to organisations, including financial institutions, providing information to the Home Office when requested in relation to this application. I understand that any passports/travel documents submitted in support of my application, which remain uncollected after 3 months from the date they were ready for collection, will be returned to an office of the authority that issued the document. If this happens, the Visa Application Centre will be able to advise where the document has been sent. I have discussed with any other applicants that I am acting on behalf of, and confirmed that the contents of the application are correct and complete. I agree to the terms and conditions. I understand that if false information is given, the application can be refused and I may be prosecuted, and, if I am the applicant, I may be banned from the UK. I confirm that: I am the applicant aged 18 or over I am the applicant aged under 18 I am the parent or legal guardian of the applicant who is aged under 18 and completing and submitting the form on their behalf I am submitting the form on behalf of the applicant

You will then be provided with the opportunity to review your answers.

I accept the above



5. Pay

The next steps will be to first pay the <u>Immigration Health Surcharge (IHS)</u>, then pay the visa application fee. Once payment is completed, you will be able to download your 'document checklist' and 'application form', which you should save.

After your IHS payment, you will be prompted to select a location where you wish to collect your <u>Biometric Residency Permit</u> (BRP) from. Manchester Metropolitan University **is not** an Alternate Collection Location, you must select to pick up your BRP from a nominated post office.

If you are an EAA or Swiss national, you will not be issued with a BRP and instead will be given electronic immigration permission.

6. Further actions



- On this page, you'll have the option to download your 'Document Checklist' and 'Application form'. You can upload your 'Document Checklist' as one of the documents to show proof of your application.
- You will also see a green button on the right-hand side on this page to 'Book Appointment'. Click on this to register an account on UKVI's commercial partner's website, upload your documents and make an appointment.
- Keep your login details safe.
- Take your original passport to your appointment.
- It is recommended to keep a copy of your application, document checklist and copy of the documents you have uploaded with your application.